

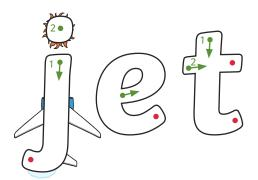
Pupil Workbook Level 3 Week 8 Recap Level 3 Weeks 1 - 4

Name: _____

Focus: j, v, w, x

j V W X

1. Form the letters and write the words.



jet _






van





web





box



Focus: j, v, w, x

2. Alphabet match.

Draw a line to match the capital letters to their lower-case partners.

A

F

L

R

J

f

j

a

r

3. Read the tricky word.

Colour the parts of the word you find tricky.



4. Read the sentences.

Read these silly questions and answer them by circling 'yes' or 'no'.

Can a vet fix a wagon?

yes

no

Will a jet fit in a well?

yes

no

Can a box get wet?

yes

no

Focus: j, v, w, x

5. Spell the words.

Look at the picture, say the word and write each sound down.



7



6

6. Write the sentence.

Listen to the sentence and write it down.	
	_
	_
	_










Focus: y, z, zz, qu, ch

y z zz qu ch

1. Form the letters and write the words.



yell ____



zip _____





fizz _____





ղաiz _____





hess _____





Focus: y, z, zz, qu, ch

2. Find the letters and digraphs.

Circle each **y**, **z**, **zz**, **qu** and **ch** that you can see. Remember to look out for the capital letters, too.

Y c Z f y zz l m w ch zz Qu z ch p K y ch A d qu e z

3. Read the tricky word.

Colour the parts of the word you find tricky.



4. Read the sentences.

Read these silly questions and answer them by circling 'yes' or 'no'.

Can a zip buzz? yes no
Can a chicken yell? yes no
Is a dog quick? yes no



Focus: y, z, zz, qu, ch


5. Spell the words.

Look at the picture, say the word and write each sound down.









6. Write the sentence.

Listen to the sentence and write it do	own.





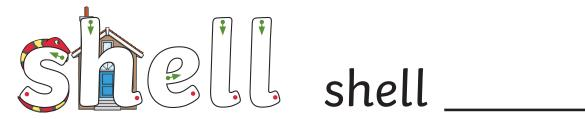




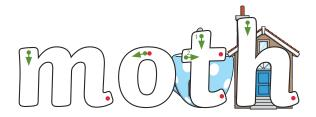
Focus: sh, th (unvoiced), th (voiced), ng

sh th th n

1. Form the letters and write the words.

















Focus: sh, th (unvoiced), th (voiced), ng

2. Alphabet match.

Draw a line to match the capital letters to their lower-case partners.

C

B

M

Q

E

q

b

C

e

m

3. Read the tricky word.

Colour the parts of the word you find tricky.



4. Read the sentences.

Read these silly questions and answer them by circling 'yes' or 'no'.

Can a ship ring a bell?

yes

no

Can a shop sell fish?

yes

no

Is a bath hot?

yes

no

Focus: sh, th (unvoiced), th (voiced), ng

5. Spell the words.

Look at the picture, say the word and write each sound down.

6. Write the sentence.

Listen to the ser	itence and write	it down.	





Focus: ai, ee, igh, oa

ai ee igh oa

1. Form the letters and write the words.



rain





feet ____



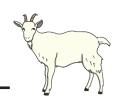


light





goat





Focus: ai, ee, igh, oa

2. Find the digraphs and trigraph.

Circle each ai, ee, igh and oa that you can see.

ai d y ee e j igh I S oa ai f g ee y u W d ai igh r p V oa

3. Read the tricky word.

Colour the parts of the word you find tricky.



4. Read the sentences.

Read these silly questions and answer them by circling 'yes' or 'no'.

Can it rain and hail? yes no

Will the sheep need soap? yes no


Is it light at midnight? yes no

Focus: ai, ee, igh, oa

5. Spell the words.

Look at the picture, say the word and write each sound down.









6. Write the sentence.

Listen to the sentence and write it down.	





Focus: recap weeks 1 - 4

1. Read the sentences.

Sound out and blend the sounds to read the words. Remember, you can add sound buttons to help you. Circle the tricky word 'here' each time you spot it.

The car is here! Sam and Kit will go on a jet with Mum and Dad. Kit gets mud on his top as he gets in the car. Mum can fix it with a dash of soap.

On the jet, Sam sits here on the right. She can see the wing! Kit can see the tail. The jet is big and high.

Then, they rush along the path to the coach. It is here on the road. Kit and Sam wait to get on. They need a coin. Here it is!

2. Complete the silly sentences.

Choose from t	the words below.		
I will	the	on a quick	•
The	is off to the	at	·
	Word Bo		





